






Features

- MINIATURE SIL / DIL PACKAGE
- NARROW BAND 25 KHz CHANNELS
- DATA RATES TO 4800 BITS/S
- ANY VHF FREQUENCY SUPPLIED
- CRYSTAL STABILISED
- 5 VOLT SUPPLY VOLTAGE
- INDUSTRY PIN COMPATABLE
- AF AND DIFGITAL INPUTS



Compatible Receiver Modules

Applications

- VEHICLE ALARM SYSTEMS
- AUTOMATIC METER READING
- FIRE ALARM SYSTEMS
- DOMESTIC AND COMMERCIAL SECURITY

General Description

The WP-MKT4-XXX miniature transmitter VHF radio module enables the implementation of a simple telemetry link at data rates of up to 4800 bit/s when used with one of the compatible MK receiver modules.

Available for operation at any VHF frequency these modules are able to transmit to distances of several Km depending on types of antenna used.

The WP-MKT4-XXX module will suit one-to-one and multi-node wireless links in applications including building and car security, remote industrial process monitoring and computer networking. Because of its small size and low power requirements, this module is ideal for use in portable battery powered wireless applications.



BlueTooth • GSM Engine • GPS Engine • **Radio Modules** • Data Radio • RF Remote Video TX/RX • Antennas • Security • Point to Point • Point to Multi Point Radio • Dect engine Synthesised multi-channel • Xplore PC • Embedded-WEB • Paging • RTU • IQ • SMS

WP-MKT4

FM Narrow Band VHF Transmitter Module

Absolute Maximum Ratings: Transmitter

Operating temperature:	-20°C to +55°C
Storage temperature:	-40°C to +80°C
Supply Voltage (pin 5)	- 0,3 to + 7V
Data input (pin 3)	- 0,3 to + 7V

Electrical Characteristics: Transmitter

	pin	min.	Тур.	max.	units	notes
DC LEVELS						
Supply voltage	5	4.5	5.0	5.5	Volts	
Current & RF POWER						
173.225 MHz						
Supply current @ $V_{CC} = 5v$	5	7	10	12	mA	1
RF power @ $V_{CC} = 5V$	2	8		10	dBm	1
173.250						
Supply current @ $V_{CC} = 5V$	5	7	10	12	mA	1
RF power @ $V_{CC} = 5V$	2	8		10	dBm	1
183.925						
Supply current @ $V_{CC} = 5V$	5	7	10	12	mA	1
RF power @ $V_{CC} = 5V$	2	8		10	dBm	1
RF & Data						
2 nd harmonic			-50		dBc	1
Harmonics @ > 1GHz			-46		dBc	1
Initial frequency accuracy			±100		Hz	-
Overall frequency accuracy			±2		KHz	
FM deviation (±)			2.5		KHz	
Modulation bandwidth @ -3dB			2.5		KHz	
Modulation distortion (THD)					%	
Power up time to full RF			100		μs	
Data rate		100		4800	bits/s	
Data pulse width		200		4000	μs	
		200			μο	

Note 1: measured into a 50Ω impedance

Also available on 152.650 MHz for France, and soon available on 154.065 MHz for Holland.



FM Narrow Band VHF Transmitter Module

WP-MKT4

Connection Details

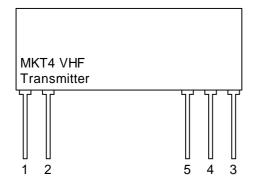


Figure 1: MKT4 Transmitter

Connection Details

	Top View
○ 5	1 O
○ 4	2 🔿
○3	MKT4 VHF Transmitter

Figure 2: MKT4 Transmitter

Pin Description

RF GND (pin 1)

RF ground pin. This pin should ideally be connected to the nearest ground plane (e.g. coax braid, main PCB ground plane etc.)

RF OUT (pin2)

 50Ω RF antenna output. To achieve best results the antenna impedance must match that of the module.

Data IN (pin 3)

This has an impedance of 47K and should be ideally driven by a CMOS logic drive or compatible.

GND (pin 4)

Supply and data ground connec., connected to pin 1.

Vcc (pin 5)

Supply should be able to source 15mA at 5 volts.



Mechanical Dimensions

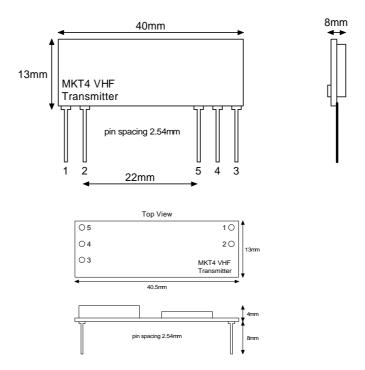


Figure 3: MKT4 FM Transmitter

Ordering Information

Standard Product;

Part No	Description		
WP-MKT4-173,225-X	Transmitter 173,225 MHz		
WP-MKT4-173,250-X	Transmitter 173,250 MHz		
Note: X= S or D refers to SIL or DIL pin outs.			

Please consult our sales department for further information.



